Pride SC 99 Predators G98

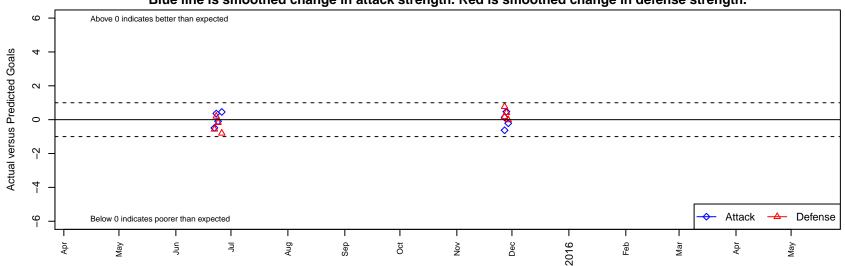
, CO G98 total strength=1902 attack=36.4 defense=56.87 alt names used:
Pride Predators 99 (CO) (SC)
PRIDE SC PREDATORS '99 (CO)

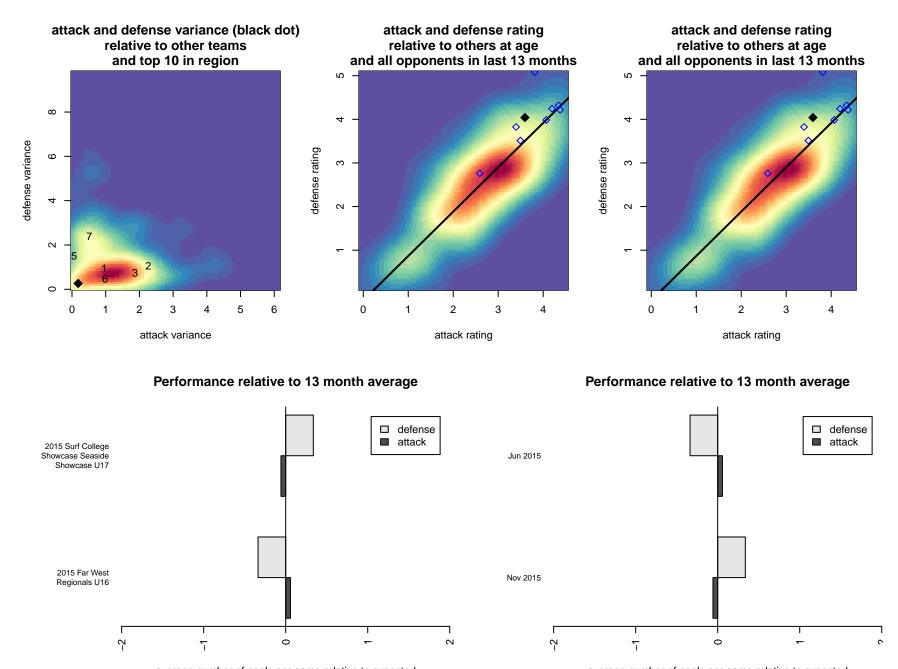
Venues played: 2015 Far West Regionals U16 2015 Surf College Showcase Seaside Showcas

Pride SC 99 Predators G98

Dots are actual minus expected GF (blue circles) and GA (red triangles).

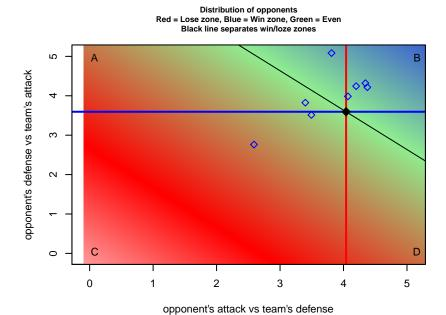
Blue line is smoothed change in attack strength. Red is smoothed change in defense strength.





average number of goals per game relative to expected

average number of goals per game relative to expected



olot. A=Neither has attack advantage, B=Opponent has both attack and defense advantage, C=Opponent has both attack and defense disadvantage, D=Both have

date	home		away		venue	pred.home	pred.away
2015–11–29	Pride SC 99 Predators G98	0	Slammers FC ECNL G98	1	2015 Surf College Showcase Seaside Showc	0.22	0.99
2015–11–28	San Diego Surf ECNL G98	1	Pride SC 99 Predators G98	1	2015 Surf College Showcase Seaside Showc	1.42	0.53
2015–11–27	So Cal Blues SC ECNL G98	1	Pride SC 99 Predators G98	0	2015 Surf College Showcase Seaside Showc	1.17	0.63
2015–11–27	Pride SC 99 Predators G98	1	Beach FC Academy G98	0	2015 Surf College Showcase Seaside Showc	0.86	0.77
2015-06-26	Eastside FC Red G98	2	Pride SC 99 Predators G98	1	2015 Far West Regionals U16	1.20	0.55
2015-06-24	Legends FC G98	1	Pride SC 99 Predators G98	1	2015 Far West Regionals U16	0.82	1.10
2015-06-23	Pride SC 99 Predators G98	3	Boise Nationals SC Premier G98	0	2015 Far West Regionals U16	2.64	0.20
2015-06-22	Pride SC 99 Predators G98	0	La Roca Premier 99 FD G98	2	2015 Far West Regionals U16	0.49	1.43